



Summer Term 2

**Reception** 

### Week 2

### Homework Booklet

Name:-\_\_\_\_

Class:-\_\_\_\_

Reception Home learning Guide-Please use this as a guide to support your child with learning at home. Feel free to select as many or as few activities as you would like to complete with your child. These will help to keep your child engaged with learning despite not being at school. The most important activity is reading with your child. Try to do this as often as possible. If you would like to share any pictures/videos of learning or require any support with home learning please email reception@woodlands.staffs.sch.uk.

Take care and stay safe, we really hope to see you all soon.

Mrs Laffan and Miss Bailey 😊

Wee k1	Phonics	Reading	Writing	Understanding the World	Maths	
Day 1	Phase 3 Real and Nonsense word colouring	Bug Club:- https://www.activeleamprimar y.co.uk/login?c=0 ch read and write activity sheet.	Write your news-What have you been doing?	Material scavenger hunt Can I match the materials to their purpose?	Double song <u>https://www.youtubekids.com/</u> <u>watch?v=lkOAgzD-8</u> Butterfly doubles	
Day 2	Spelling tricky words	Bug Club:- https://www.activeleamprimar y.co.uk/login?c=0 Matching opposite words	Under the sea writing activity	Material purposes. activity	Double song 2 https://www.youtubekids.com/ watch?v=NDqbCfpIYrg Double challenges	
Day 3	Revise th and ng sounds.	Bug Club:- https://www.activelearnprimar y.co.uk/login?c=0 Yes/no questions	Write a caption for the little mermaid picture. Beginning of the story.	See mermaid tail investigation below Which material is best?	Watch double trouble <u>https://www.youtubekids.com/</u> <u>watch?v=Bot83VxMLqM</u>	
Day 4	Revisit ai and ee sounds.	Bug Club:-         https://www.activeleamprimar         y.co.uk/login?c=0         Match feelings to actions.	Write a caption for the little mermaid picture. Middle of the story.	Can you create a collage/painting of a sea creature?	Halving challenges	
Day 5	Revisit igh sound.	Bug Club:- <u>https://www.activelearnprimar</u> <u>y.co.uk/login?c=0</u> Predicting-what happens next?	Write the end of the story	Can you create a dance to the song Under the sea? <u>https://www.youtubekids.com/</u> <u>watch?v=OSvc7PxgPn4</u>	Ordering numbers activity	
You can	Our topic is 'Commotion in the Ocean You can have a go at these extra learning activities and send any photos/videos of learning to:- reception@woodlands.staffs.sch.uk					
<ul> <li>Can I research the great barrier reef and record my findings?</li> <li>Can I junk model a sea creature?</li> </ul>						

Storytime:- Watch 'The Little Mermaid'

### **Phase 3 Real and Nonsense Words**

Can you spot which words are real and which are nonsense below? Fill in your key with a different colour for real words and nonsense words and then colour in the correct boxes below.

Real Words		Nonsense Words		YAAA
fear	hop	cash	goap	
thip	will	yexot	shock	
jight	chax	cook	chang	
zog	jam	yair	song	
turn	chep	join	corfer	

### Day 1-Reading

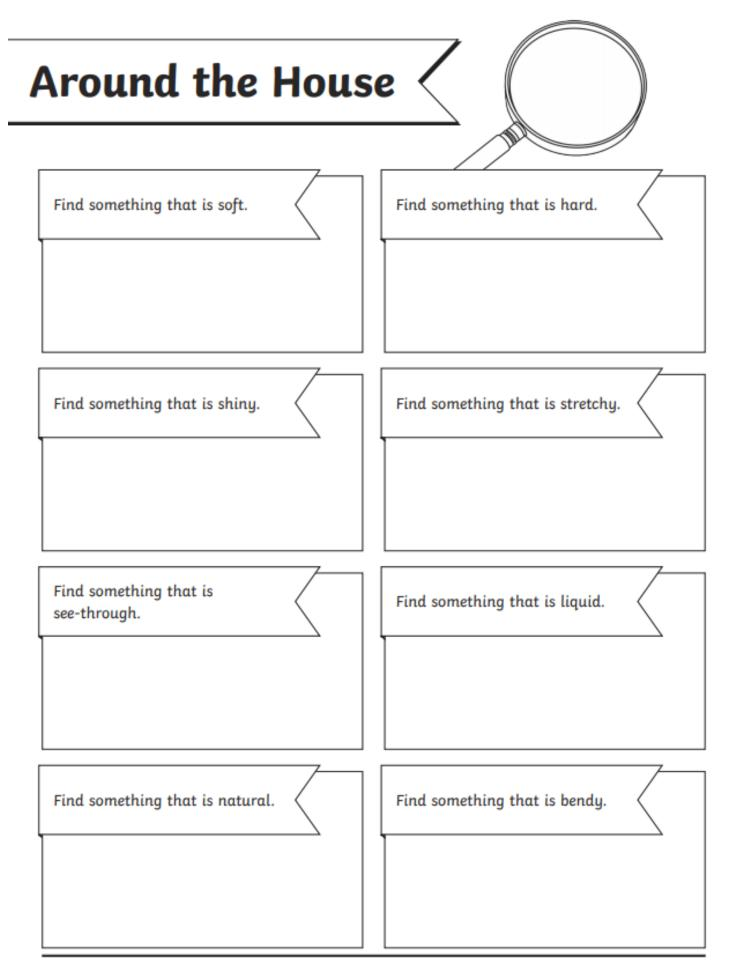
## 'ch' Read and Write

Read the 'ch' words below. Look at the pictures and write each word under the correct picture. Read the word again to make sure it's correct.

chest	chips	chin	bench	pinch	church
chop	munch	cherry	punch	chair	torch
					0000
		1.	· \		
					F

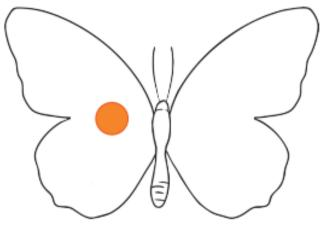
### <u>Day 1-</u>

	My 3	Rews
Date:	The School's Best Nev	ws Written by:
Headline		
		twinkl.co.uk

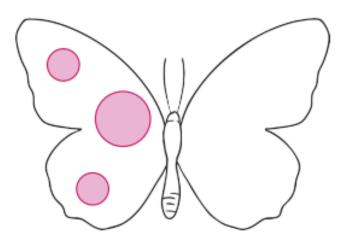


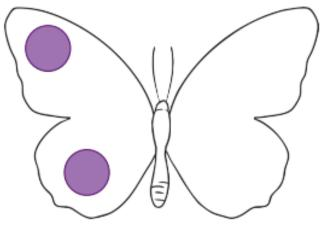
### Day 1-Maths

## **Butterfly Doubles**

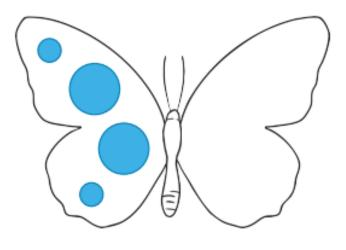






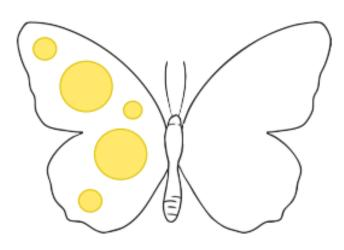


Double 2 is \_\_\_\_\_



Double 3 is \_\_\_\_\_

Double 4 is \_\_\_\_\_



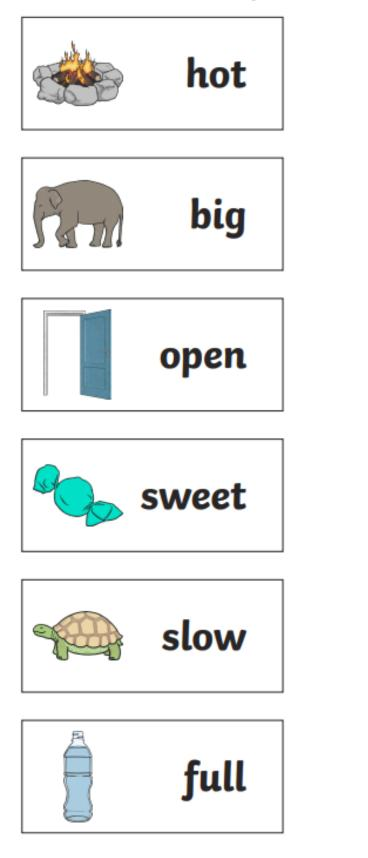



### **Day 2-Phonics**

🚧 👞 📣 Look and say	Look, say and write	Cover and write
he		
she		
we		
me		
Look and say	Look, say and write	Cover and write
	Look, say and write	Cover and write
Look and say	Look, say and write	Cover and write
Look and say	Look, say and write	Cover and write

### Day 2-Reading

Draw a line to match the antonyms.
















### Day 2-Writing

## **Under the Sea Writing Activity**

Write a sentence about each of the under the sea pictures. Use the boxes at the top to help you.



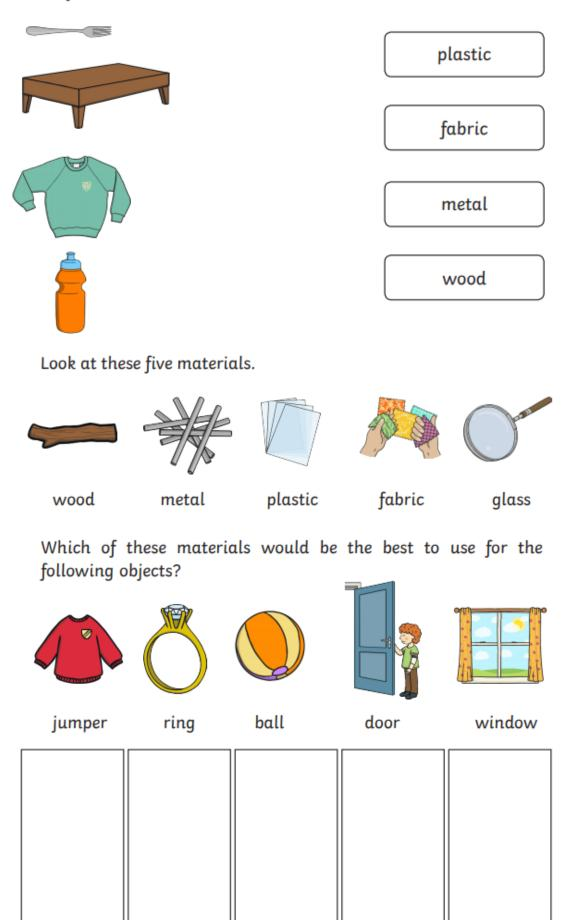






### Day 2-Understanding the World

Draw a line to match each object with the material they are made from.



### Day 2-Maths

## **Solving Problems - Doubling**

Home Learning Challenges

If a ladybird has 4 spots on one side and 4 spots on the other side, how many does she have in total? Double 4.


Collect 9 sticks. If you found 9 more, how many would you have altogether?

Collect 3 leaves outside. Collect 3 more. How many do you have altogether? Draw 7 caterpillars on a large leaf. Double the amount. How many caterpillars are there in total? Draw all the caterpillars and count them to check.



Jordan made 6 cupcakes for her class, but she needs to make more. There are double that number of children in her class. How many cupcakes does she need in total? Can you make that many cupcakes?

Some preschool children visit your class for an afternoon. There are usually 10 children in your class but today there are double that amount. How many children are there altogether?

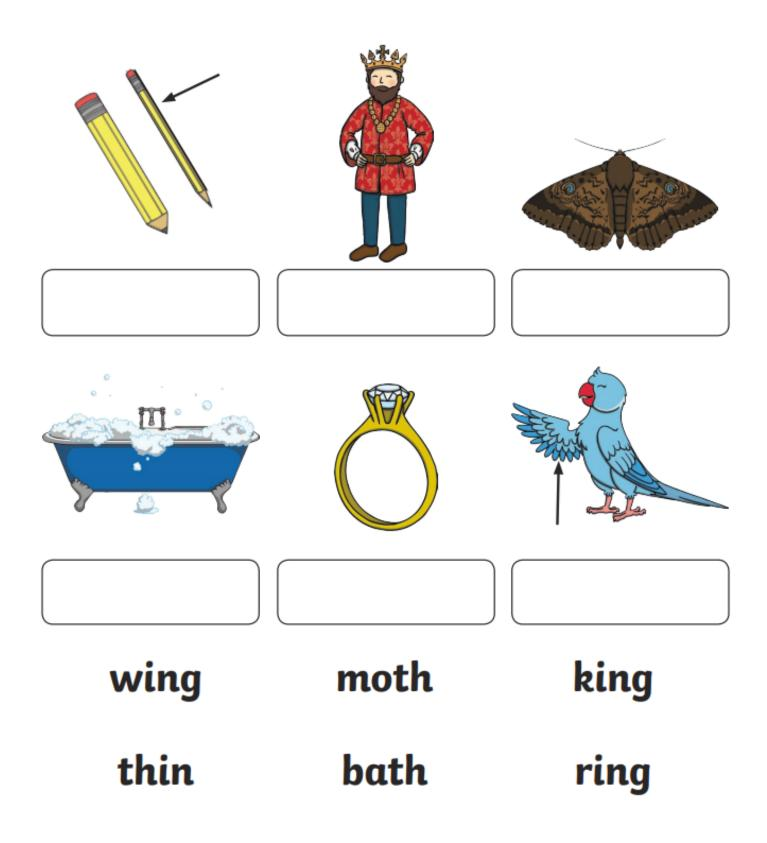


### **Day 3-Phonics**

## th and ng words


Can you match the words to the pictures?

Write the answers in the boxes below.




### Day 3-Reading



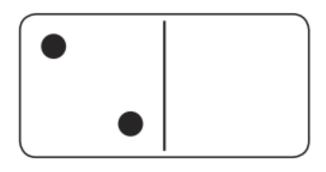


## Day 3-Understanding the World-Can you find a material to make a new mermaid tail?

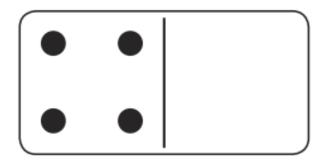


The new mermaid tail is made out of

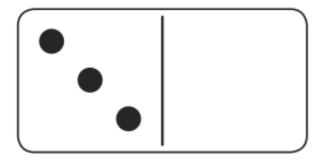
## **Double Dominoes to 10**



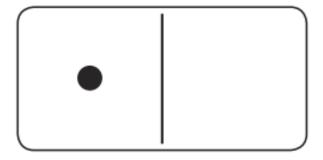
Double 2 is \_\_\_\_\_\_ .



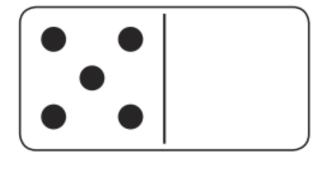
Double 4 is \_\_\_\_\_ .



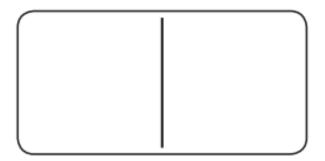
Double 3 is \_\_\_\_\_ .







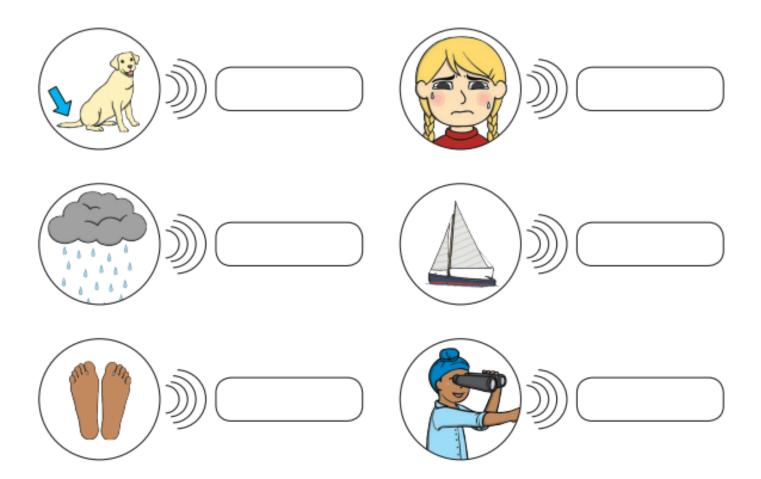
Double 5 is \_\_\_\_\_\_ .



Double O is \_\_\_\_\_\_.

## 'ai' and 'ee' Words

Can you match the words to the pictures? Write the answers in the boxes below.



tail	feet	rain	
weep	see	sail	J

### Day 4 Reading

Match the activities to the emotions.

### Activity

Meeting a monster.



Winning a prize.



Having a birthday party.



Playing with friends.



### Emotion



Excited



Scared




Proud



### Day 4-Writing





## **Solving Problems - Halving**

#### Home Learning Challenges

April made 6 cupcakes and ate half of them. How many did she eat? How many did she have left? Can you draw a picture of the cupcakes April had left?




Count out 10 sticks or stones. Put half into the soil for animals to hide under and put half in a wooden box for an insect home. How many do you have in the box? How many in the soil?

Draw 8 bottles of paint on a classroom shelf. Colour half the paint bottles in blue. How many are blue?

If there were 16 cars in a car park at lunchtime and half were driven away, how many would be left in the afternoon? If you have some toy cars, you could work it out using those.





There are 12 children in Mrs Peacock's class. Half of the children are girls. How many are girls? How many are boys?

There are 22 footballers on a field and half of them are wearing red. How many footballers are in red? Draw 22 T-shirts and colour half in red to check.

### **Day 5-Phonics**

## 'igh' Read and Write

Read the 'igh' words below. Look at the pictures and write each word under the correct picture. Read the word again to make sure it's correct

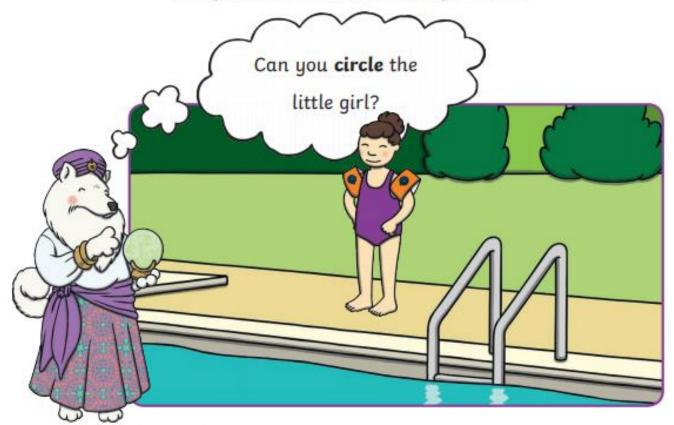
light	night	sigh	knight	sight
fight	high	right	tights	thigh

### Day 5-Reading What happens next?

### **Pip Predicts...**

Pip has made some clever predictions about what will happen next.

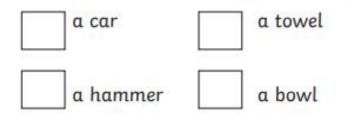
Will you predict the same things as Pip?




What might the little girl do next?

Why do you think that?


Tick one thing that the little girl might need soon.



### Day 5-Write a caption for the end of the story.




### Day 5-Creative Can you draw a picture of a Mermaid or Merman?



# **Missing Numbers**

Write down each missing number.



Now write your own numbers to 20.